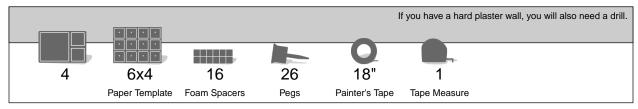
## Instructions


1. Unpack the contents of your order and gather the tools you'll need:



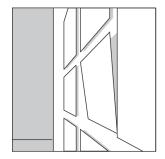
2. Cozy up to the wall with your web browser and visit:

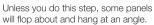


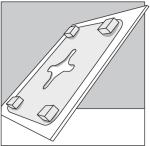
3. Follow the step-by-step directions online.

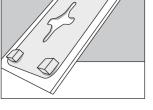


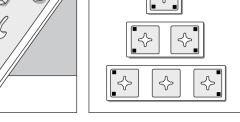
Note: The foam spacers are only for the small 5x5, 5x11 and 5x17 panels.

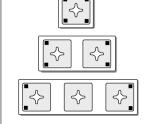


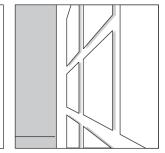












To the panels that span 1, 2 or 3 pegs, attach adhesive foam spacers to the back corners as shown above - on the paper.

Now these panels will hang parallel to the wall and hold tight.